

**Power and Energy Meter** 



Bulletin 77C01A02-E

www.yokogawa.com/ns/pr300/





# Envision a plant...



The clear path to operational excellence

VigilantPlant excels at bringing out the best in your plant and your people - keeping them fully aware, well informed, and ready to face the next challenge. **POWERCERT** is a core building block of Yokogawa's VigilantPlant solutions that promise to bring operational excellence to visionary plants.

High-quality Power Monitoring Underpinned by Yokogawa's Power Measurement Technologies

# OWERGERT)

*PR300* 

**Power and Energy Meter** 

## Panel-mounted PR300 for Power Facilities

& Monitoring Energy Consumption

Reduced wiring, increased accuracy, more data...

Replace multiple

meters

Reduce operation expense

Faster meterreading with less interpretation ... Networkenabled

new

Informationsharing throughout the organization...

monitor

Analyze electrical system parameters...

System

For energy conservation and load-shedding...

Demand

### Models and Suffix Codes

Model	PR300	-🗆					-6		-0
Phase and wire	Universal three-phase three-wire system								
system	(single-phase two-wire, single-phase three-wire, and three-phase three-wire systems)								
	Universal three-phase four-wire system								
	(single-phase two-wire, single-phase three-wire, three-phase three-wire, and three-phase four-wire systems)								
	Three-phase four-wire system (2.5 element)	-5							
Input voltage/input	Universal voltage input (150 V, 300 V, 600 V) / 1 A AC		1						
current	Universal voltage input (150 V, 300 V, 600 V) / 5 A AC 2								
Additional input and	1 digital input 0								
output function	1 digital input, 1 analog output								
	1 digital input, 1 pulse output 2								
	1 digital input, 1 analog output, 1 pulse output 3								
Communication	RS-485 communication 0								
function	RS-485 communication, Ethernet communication 3								
Optional measuring	None 0								
function	Demand measurement (1 demand alarm output) 3								
Power supply	100 – 240 V AC ±10 % ( 50/60 Hz) or 130 – 300 V DC ±15 %								
Phase indication	A, B and C indications					Α			
format	R, S and T indications						R		



PR300 is a panel-mounted meter designed to meet two user needs: a power facility meter and a meter for monitoring energy consumption.





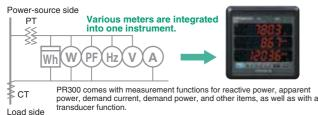






# Large Triple Display and Multimeter Function

Combine three desired measurement items and show them all at once on the large LED display. Just one PR300 unit can take the place of two or more meters, dramatically contributing to savings in cost, space and wiring.





SET/ENT The user can optionally select an item to be displayed for each line of the display. Even during measurement, the display parameter can be changed with one touch using the SET/ENT key.

#### • Examples of Display Item Combinations

Display	Display Pattern-1	Display Pattern-2	Display Pattern-3	Display Pattern-4	Display Pattern-5	Display Pattern-6	Display Pattern-7	Display Pattern-8
Upper display	Current*	Active power	Active energy	Current 1	Voltage 1	Current*	Current*	Active power
Middle display	Voltage*	Reactive power	LEAD reactive energy	Current 2	Voltage 2	Voltage*	Active power	Maximum demand value
Lower display	Active power	Power factor	Apparent energy	Current 3	Voltage 3	Frequency	Power factor	Demand value

\* Use SEL key to view phase Amps and Volts.

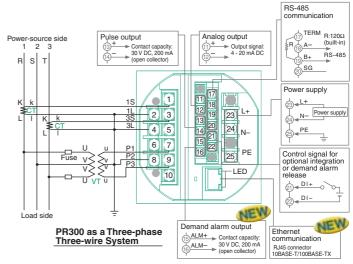
## Wide Choice of Measurement Items

Voltage	Instantane	eous value	Max. value		Min. value		
	Instantane	eous value	Max. value		_		
Active power	Instantaneous value		Max. value		Min. value		
Reactive power	Instantaneous value		Max. value		Min. value		
Apparent power	Instantaneous value		Max. value		Min. value		
Electric energy	Active	Re- generative	Reactive (LEAD)	Reactive (LAG)	Apparent Optiona		
Power factor	Instantaneous value		Max. value		Min. value		
Frequency	Instantaneous value		Max. value		Min. value		
Demand current*	Demand value		Max. value		-		
Demand power*	Demand value		Max. value		-		

\* denotes optional.

# The demand alarm and network access make your power monitoring even more efficient.

PR300 comes complete with functions necessary for efficient power monitoring, including power integration over a desired period, a transducer function (4 - 20 mA DC output), an integrated pulse output of electric energy, demand current/power alarm output functions, RS-485 communication (Modbus/PC link), and Ethernet communication.



Other RS-485 devices can be connected to the network using Ethernet-serial gateway function

## Universal Design

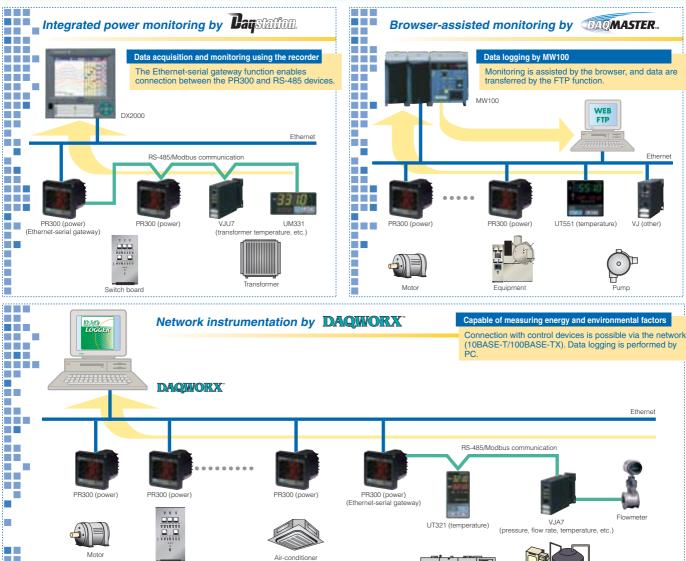
PR300 versatilely supports a wide range of phases and wire systems, from a single-phase two-wire system to a three-phase four-wire system. The phase and/or wire system, including CT/VT ratios, can be selected or changed on site using the panel keys. For panel mounting, PR300 supports various standards with different shapes and sizes.





Accuracy Rating	Voltage, Current: ±0.25 % of F.S.
	Active power: $\pm 0.5$ % of F.S.
	Active energy, optional active energy: ±0.5 %
External Dimensions (H×W×D mm)	ANSI 4-inch round form size: 110 × 110 × 128
(including a terminal cover)	DIN 96-square instrument size: 96 × 96 × 126
Power Consumption	AC drive: 10 VA maximum, DC drive: 5 W maximum









Switch board





What does Yokogawa **vigilance** mean to the future of your business? *Quality*. Through products that are built from the ground up and tested to the last hour, you're ensured continuous operation and more uptime. *Innovation*. Your business will benefit from new insights and capabilities, bringing true predictability to your process. *Foresight*. As the market changes, you'll have solutions that give you the continuity and flexibility to plan ahead and grow. Our partners know the difference. With Yokogawa, you can count on a lifetime of plant efficiency, from instrumentation to operation support. Let us be vigilant about your business.

Electric furnace

#### YOKOGAWA CORPORATION OF AMERICA

2 Dart Road, Newnan, Georgia 30265, U.S.A. Phone: 800-447-9656, Fax: (1)-770-251-6427

YOKOGAWA EUROPE B.V.

Databankweg 20, 3821 AL Amersfoort, THE NETHERLANDS Phone: (31)-33-4641806, Fax: (31)-33-4641807

YOKOGAWA ENGINEERING ASIA PTE. LTD.

5 Bedok South Road, Singapore 469270 Phone: (65)-62419933, Fax: (65)-62412606

YOKOGAWA ELECTRIC CORPORATION

Network Solutions Business Division

2-9-32 Nakacho, Musashino-shi, Tokyo, 180-8750 Japan

Phone: (81)-422-52-7179, Fax: (81)-422-52-6619

E-mail: ns@cs.jp.yokogawa.com

### Represented by:

Vig-RM-1E

etsol Online Sign up for our free e-mail newsletter

Printed in Japan, 604(KP) [Ed: 01/b]





