# temperature



# **Reference Temperature Calibrator RTC-159 Ultra Cooler**

» Widest temperature range From -100 to 155°C (-148 to 311°F)

#### » High accuracy

you need to go! Down to ±0.06°C (±0.11°F) using the external reference sensor. 4-wire True-Ohm-Measurement technology is used

As low as

» Most stable ultra cooler calibration on the market

±0.03°C (±0.05°F)

#### » Perfect temperature homogeneity in the insert

Even when calibrating large sensors or many sensors at once, the unique, patent pending, dynamic load compensation (DLC) system in combination with JOFRA's active dual-zone technology ensures perfect temperature homogeneity. (B and C models only)

# Reach -80°C in 65 minutes

# » Fastest calibration possible

The efficient free piston stirling cooler (FPSC) technology is used to secure fast cooling and heating temperature changes

#### » Easy to carry

Weighing only 15.2 kg (33.5 lb), the RTC-159 is by far the lightest and most portable ultra cooler on the market

#### » Intelligent reference sensor communication

JOFRA reference sensors are supplied with intelligent plugs, holding the calibration data (coefficients) of the reference sensor. This is a truly plug & play calibration system

#### » USB connector for communication

All RTC calibrators communicate via an easy-to-use USB port

#### **» EURAMET**

Best performing dry-block with regard to the EURAMET/cg-13 guideline for testing of dry blocks

ISO 9001 Manufacturer

Specification Sheet, SS-RTC-159



The top model dry-block temperature calibrator - the JOFRA® RTC-159, is unsurpassed in the market. It is the most versatile temperature calibrator available with a temperature range that makes it especially ideal for use in the health care, medical, pharmaceutical, biotechnology and food industries.

The RTC-159 offers many advantages, such as:

#### **Relevant for many applications**

With its extremely wide temperature reach, the RTC-159 can be used in many applications where either high heat or extreme cooling is needed

User friendly

Intuitive to use and easy to run, the RTC-159 is equipped with a large informative, easy-to-read color display, which makes reading error a thing of the past

#### **Ergonomically correct**

Lightweight and easy-to-carry, the RTC-159 is easy to move from job to job

Mechanically stable

With its high-tech design the RTC-159 ensures durability and lasting quality

The RTC-159 is the newest member of the well-known JOFRA RTC family. The RTC family can meet any type of industrial temperature calibration need within the -100 to +700°C (-148 to 1292°F) temperature range.





# Standard features

#### Best-in-class temperature homogeneity

The RTC series of calibrators provides precision temperature calibration of sensors, whatever the type or format.

The JOFRA RTC-series features our well-known active dualzone heating technology. Each heating zone is independently controlled for precision temperature calibration. The homogeneity in the lower part is close to that of a laboratory liquid bath. The lower zone ensures optimum heat dissipation throughout the entire calibration zone. The upper zone compensates for heat loss from the sensor-under-test and from the open top. This design also eliminates the need for extra insulation of sensors-under-test and makes it possible to calibrate any type of mechanical sensors.

#### Widest temperature range

The RTC-159 can perform calibration over a very wide temperature range starting from -100°C and up to 155°C (-148 to 311°F). The patented technology makes it possible to perform calibration of sensors in applications ranging from ultra-coolers to autoclaves.

#### Fastest temperature calibration

Time is money! This is why all the new RTC calibrators heat and cool faster than all other calibrators on the market. This saves you both in production downtime and general calibration costs.



#### Intelligent reference sensor communication

The JOFRA STS-200 intelligent reference sensor as well as the unique DLC sensor contain all individual calibration data regarding the sensor.

This means that the time-consuming coefficient

downloading sequence with risk of errors is no longer necessary. As well, the user can change the reference sensor and be up and running immediately.

With these intelligent reference sensors, AMETEK has eliminated a source of error and the system is now a fail-safe plug & play calibration system.

#### Intelligent recalibration information, IRI

In order to comply with ISO, SOP's and FDA, it is imperative that the calibration equipment never exceeds the expiry date of the calibration certificate. The RTC calibrator is, when switched on, constantly checking calibration dates on the calibrator as well as for the connected STS sensors. If the calibration period has expired, a warning will appear in the display. This feature prevents costly consequence evaluation.

#### **USB** connector for communication

Another RTC feature is the USB connection that facilitates easy communication with the calibration management software JOFRACAL. The USB connection also supports easy download of future firmware upgrades.

The USB connection provides fast and easy access to all laptops without the need for RS-232 to USB converters.

Future-proof through e.g. a flash capability for easy firmware upgrades as well as already integrated LAN communication, SD-card slot and USB host connectors.

#### Efficient cooling technology

The RTC-159 with both heating and cooling capabilities features the FPSC (Free piston stirling cooler) as the cooling source.

It is much more efficient than thermo-electric (Peltier) coolers.



#### Easy to read & user friendly

The new 5.7" full color VGA display is large, bright and very easy to read – even from a distance. The main temperatures, like SET, READ, TRUE and SUT (sensor-under-test), are always displayed at all stages of the programming or calibration procedure.

The navigation is menu-driven and very logical to use and the display shows important information needed for the current function in use. The communication window pops up and is followed by discrete sound messages.

The display contains detailed information at a glance, such as:

- · Stability status
- Load compensation status
- Real time clock
- Serial number of reference sensor
- Sensor-under-test status

#### Easy to carry

A calibrator is carried from one job to another and therefore it needs to weigh as little as possible. AMETEK has designed the RTC calibrators to be lightweight and easy to carry, without compromising quality, durability or functionality.

The RTC-159 weighs only 15.2 kg (33.5 lb), making it one of the lightest ultra coolers on the market.



#### SET-Follows-TRUE (Models B & C only)

The "SET-Follows-TRUE" mode makes the instrument tune in to the temperature reading of the external reference "TRUE" meets the desired "SET" temperature. This feature is important when it is critical that the temperature of the calibration zone matches the desired temperature when measured with accurate external reference sensors.

#### Reading of sensor-under-test (Model B only)

Model B is equipped with a built-in accurate measuring circuit for sensor-under-test (input), which enables measurement of virtually any type of temperature sensors including: Resistance thermometers (RTD), thermocouples (TC), transmitters, milliamps (mA), voltage (V) and thermostats.

RTC calibrators can be user-programmed from the keyboard for fully-automatic sensor calibrations. Once the unit is programmed, the instrument is self-operating and performs the configured calibration routine. All calibration data and results are stored and can be read on the display.

#### Switch test (Model B only)

Users may perform a thermoswitch test and find "Open", "Closed" and the hysteresis (deadband) automatically. The instrument retains the last 20 test results.

#### Auto stepping

Up to 20 different temperature steps may be programmed including the hold time for each step. Upon completion of an auto step routine, the user can read the results for the sensor-under-test on the RTC display. Results from twenty auto-step calibrations can be held.

The "Set temperature" feature allows the user to set the exact desired temperature with a resolution of 0.001°C (0.002°F).

#### Instrument setups

The RTC series allows the user to store up to 10 complete instrument setups. You may store all types of information including temperature units, stability criteria, use of external reference sensors, resolutions, sensors-under-test (SUT), conversions to temperature, display contrasts, etc. The setup may be recalled at any time.

#### Maximum and minimum temperatures

From the setup menu, the user can select the maximum and minimum temperature limit for the calibrator. This function prevents damage to the sensor-under-test caused by excessive temperatures and it helps reduce sensor drift from exposure to too high temperatures. This feature can be locked with an access code.

#### As Found/As Left (Model B only)

When running a calibration initiated from a work order, the user can select the calibration as an "As Found" or an "As Left" calibration.

#### Calibration of indication devices

When calibrating an indicating device in work order mode, users may key in the results during or after the test. Using the "Calibration Info" function, the user may view the complete calibration task, including the "Scenario" before the calibration takes place.

#### **Enhanced stability**

A stability indicator shows when the RTC calibrator has reached the desired temperature and is stable. The user may change the stability criteria for the external reference and the sensor-under-test quickly and simply. The stability criterion is the user's security of a correct calibration. A count-down timer is displayed next to the temperature read-out.

#### **Specially-designed carrying case**

AMETEK has designed an all-in-one carrying case that makes it possible to store both the STS reference sensors and DLC sensors in the carrying case with optimum physical protection. There is room for inserts and insulation plugs to cover all sensor-under-test dimensions and compartments for the wires, manuals, certificates, plugs, insert tools, etc.

All compartments are specially designed to hold the above-mentioned items (5 inserts). This makes it easy to keep track of all your accessories.

For optimum protection of the calibrator and the accessories, the compartments are designed to hold the accessories firmly in place during transportation.



#### **JOFRACAL** calibration software



JOFRACAL is a highly versatile calibration software that is supplied together with the RTC calibrator. The software ensures easy calibration of all kind of temperature sensors, such as RTD's, thermo-

couples, transmitters and thermoswitches. Furthermore, it can be used for pressure calibration i.e. pressure gauges and pressure switches.

In conjunction with JOFRACAL, RTC calibrators can:

- Operate as a stand-alone instrument, using advanced calibration routines without the assistance of a personal computer on site. This is the work order functionality
- Prevent unauthorized changes to a calibration routine. Personnel who are not authorized to alter a calibration routine cannot do so

Once all calibrations are completed, the data may be uploaded to JOFRACAL for printing of certificates. The data collected may be stored on the personal computer for later recall or analysis.

JOFRACAL offers extended output formats of the captured calibration data such as PDF file format and ASCII/ semicolon separated text format for further processing and calculation of data in spreadsheets and word processors.

#### Free download at www.jofra.com



# **Optional features**

### **Dynamic Load Compensation (DLC)**

All RTC calibrators feature active dual-zone temperature control, which improves the homogeneity in the well by adjusting the temperature at the top of the well to the same temperature as at the bottom. The dual-zone keeps the temperature differences to a minimum.

To bring the well-documented active dual-zone technology to an even higher level, AMETEK has developed a patentpending, new dynamic load compensation (DLC) system. This system makes it possible to achieve exceptional calibration specifications without being affected by the actual load (e.g. many sensors or very large sensors).

A Dynamic Load Compensation Sensor has been developed specifically for the RTC. This has been done to improve homogeneity by controlling the temperature not only within the well, but also inside the insert, where the sensors-under-test are placed during calibration.

The DLC Sensor is placed in the insert and connected to the calibrator. When the DLC function is enabled, the calibrator will automatically equalize the temperature homogeneity inside the insert. This will together with the standard temperature control and stabilization, provide feedback to the active dual-zone system, which compensates the temperature difference to a minimum. In this way, the DLC function makes temperature homogeneity less dependent on the load of the insert.

When the DLC functionality is enabled, the RTC is the best performing dry-block calibrator on the market, when being calibrated and tested according to the globally accepted EURAMET/cg-13 guideline for calibration and testing of dry blocks.

#### Unique reference sensors

The new STS-200 reference sensors and DLC sensors are designed with a 90° angled rod to fit the calibrator so they are only slightly higher than the top of the RTC calibrator.

The unique design makes it possible to calibrate threaded sensors and sensors with connection heads without any problems.

STS-200 reference sensors also alert you when your calibration has expired.

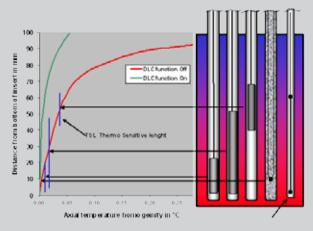
#### Increased capacity with JOFRA ASM

Using the RTC series together with the ASM, Advanced Signal Multi-scanner, offers a great time-saving automatic solution to calibrate multiple temperature sensors at the same time. The ASM series is an eight channel scanner controlled by JOFRACAL software on a PC. Up to 3 ASM units can be stacked to calibrate up to 24 sensors at a time. It can handle signals from 2-, 3- and 4 wire RTD's, thermocouples, transmitters, temperature switches and voltage.

#### **DLC** – user advantages

Calibrating with DLC sensor gives the following advantages:

- 1. Calibration of several sensors simultaneously
- 2. Calibration of thick sensors
- 3. Gives thermo sensitive length (TLS) independency. It is no longer necessary to know the TLS of the sensor
- Compensates for sensor production tolerances like the PT100 element being mounted in various positions in the sensor
- 5. Trouble free calibration of sensors with PT100 elements up to 40 mm length
- The DLC indicator proves that the dual-zone is active and functioning well
- Proves that the calibrator is working perfect. The DLC value should be very close to 0.00 when the calibrator is loaded with DLC sensor and an external reference sensor
- 8. Together with the stability indication, the DLC indicates when the calibration values can be read



More information can be found on www.jofra.com

#### Sensor support rod

The support rod is lightweight and easy to mount on the RTC. Two fixing holes are integrated in the calibrator where the support rods can be mounted.

#### Multi-hole insert kits

Two special multi-hole insert kits have been developed to comply with calibration of almost any sensor diameter without having to buy numerous inserts.

The first kit is a metric insert kit consisting of four inserts covering all diameters from 3 to 13 mm. The other is an imperial insert kit consisting of three inserts covering six different sizes from 1/8" to 7/16".

All inserts have holes for both STS reference sensors and DLC sensors.

With this new insert kit in the carrying case, the calibration technician is now able to calibrate all commonly-used sensor sizes with just one insert.



# **Optional: DLC sensor and Reference sensor**

# Dynamic Load Compensation Sensor JOFRA DLC-159



## **SPECIFICATIONS DLC-159**

#### Temperature range

#### Sensing element

TypeDifferencial TC
---------------------

#### Dimensions

Diameter	3 mm / 0.12 in
Length	196 mm / 7.72 in
Max height on calibrator top	8 mm / 0.31 in

#### Standard delivery

DLC-159 Plastic protection case Accredited certificate Manual

# Superiour Temperature Reference Sensor JOFRA STS-200



# SPECIFICATIONS STS-200 A/B 917

#### **Temperature range**

All sensors ......-100 to 155°C/-148 to 311°F

#### Accuracy

Hysteresis<sup>1)</sup> @ 0°C / 32°F ..... 0.01°C / 0.02°FLong term stability<sup>2)</sup> @ 0°C / 32°F .... typ. 0.014°C / 0.025°FRepeatability<sup>1)</sup>...... 0.002°C / 0.004°F<sup>1)</sup> When used in the range -100 to 155°C / -148 to 311°F<sup>2)</sup> When exposed to 155°C / 311°F for 100 hours. Stability will depend on actual use of the sensor.

#### Sensing element

ТуреР	T100
-------	------

#### **Response time**

STS-200 A (4 mm / 0.16 in): T <sub>0.5</sub> (50%)	9 sec.
STS-200 A (4 mm / 0.16 in): $T_{0.9}^{0.0}$ (90%)	
STS-200 B (6.35 mm / 0.25 in): T <sub>0.5</sub> (50%)	18 sec.
STS-200 B (6.35 mm / 0.25 in): 10,90%)	44 sec.

#### **Dimensions**

Diameter	.4 mm / 0.16 in or 1/4" / 6.35 mm
Length	
Max height on calibrator	top22 mm / 0.87 in

#### Standard delivery

STS-200 A/B sensor Plastic protection case Accredited certificate Cable Manual

#### Compatible JOFRA instruments DTI-050



# FUNCTIONAL SPECIFICATIONS

#### **Temperature range**

#### RTC-159

@ ambient temp. 0°C/32°F ....-100 to 155°C/-148 to 311°F
@ ambient temp. 23°C/73°F ...-100 to 155°C/-148 to 311°F
@ ambient temp. 40°C/104°F ...-83 to 155°C/-117 to 311°F
Patented heating technology; Patent No.: EP2074374/US8342742

#### Accuracy (model B & C) with external STS ref. sensor

RTC-159 B & C ......±0.06°C/±0.11°F 12-month period. Relative to reference standard. Specifications by use of the external JOFRA STS-200 reference sensor

#### Accuracy with internal reference sensor

RTC-159 A, B & C ..... ±0.30°C/±0.54°F

#### Stability

 $\label{eq:rtc-159} \begin{array}{c} \pm 0.03^{\circ}C/\pm 0.054^{\circ}F^{1)} \\ \mbox{Measured after the stability indicator has been on for 15 minutes.} \\ \mbox{Measuring time is 30 minutes.} \end{array}$ 

Radial homogeneity (difference between holes)	
RTC-159	.0.01°C/0.02°F

#### Resolution (user-selectable)

All temperatures ......1° or 0.1° or 0.01° or 0.001°  $\,$ 

#### Heating time

#### **Cooling time**

RTC-159 155 to 23°C/311 to 73°F...... 40 minutes 23 to -80°C/73 to -112°F....... 65 minutes -80 to -90°C/-176 to -130°F...... 20 minutes -90 to -100°C/-194 to -148°F...... 50 minutes 23 to -100°C/73 to -148°F...... 135 minutes 155 to -100°C/311 to -148°F...... 175 minutes

#### Time to stability (approx.)

RTC-159 ..... 10 minutes

#### Immersion depth

RTC-159 ...... 190 mm/6.3 in

#### **INPUT SPECIFICATIONS**

All input specifications apply to the dry-block of the calibrator running at the respective temperature (stable plus an additional 20 minute period).

All input specifications are valid for RTC-159.

#### RTD reference input (B & C models only)

Type......4-wire RTD with true ohm measurements<sup>1)</sup> F.S. (Full Scale) ......400 ohm Accuracy (12 months) ......±(0.0012% rdg. + 0.0005% F.S.)

RTD Type	Temperature		12 months	5
	°C	°F	С°	°F
Pt100	-100	-148	±0.007	±0.013
reference	0	32	±0.008	±0.015
	155	311	±0.011	±0.020

Note 1: True ohm measurement is an effective method to eliminate errors from induced thermoelectrical voltage

#### DLC sensor input (B & C models only)

Туре	Temperature		12 months	
	°C	°F	°C	°F
DLC-159	-100	-148	±0.014	±0.025
	0	32	±0.010	±0.018
	155	311	±0.010	±0.018

#### Patent pending.

#### RTD sensor-under-test input (B model only)

RTD Type	Temperature		12 months	;
	°C	°F	°C	°F
Pt1000	-100	-148	±0.057	±0.103
	0	32	±0.064	±0.115
	155	311	±0.075	±0.136
Pt500	-100	-148	±0.107	±0.193
	0	32	±0.116	±0.209
	155	311	±0.119	±0.214
Pt100	-100	-148	±0.023	±0.042
	0	32	±0.026	±0.047
	155	311	±0.030	±0.054



#### Thermocouple input

 Thermocouple types
 E, J, L, K, N, R, S, T, U, B

 Range
 ±78 mV

 F.S. (Full Scale)
 78 mV

 Accuracy (12 months)
 ±(0.005% Rdg. + 0.005% F.S.)

ТС Туре	Temperature		12 months*	
	°C	°F	°C	°F
E	-100	-148	±0.10	±0.18
	0	32	±0.06	±0.11
	155	311	±0.06	±0.11
J	-100	-148	±0.10	±0.18
	0	32	±0.08	±0.14
	155	311	±0.09	±0.16
К	-100	-148	±0.14	±0.25
	0	32	±0.10	±0.18
	155	311	±0.11	±0.20
Т	-100	-148	±0.15	±0.27
	0	32	±0.10	±0.18
	155	311	±0.08	±0.14
R	-50	-58	±1.30	±2.34
	0	32	±0.78	±1.40
	155	311	±0.47	±0.85
S	-50	-58	±0.98	±1.76
	0	32	±0.78	±1.40
	155	311	±0.49	±0.88
N	-100	-148	±0.20	±0.36
	0	32	±0.15	±0.27
	155	311	±0.13	±0.23
XK	-100	-148	±0.09	±0.16
(only in Russian	0	32	±0.06	±0.11
versions)	155	311	±0.06	±0.11
U	-100	-148	±0.13	±0.23
	0	32	±0.10	±0.18
	155	311	±0.08	±0.14

\* Excl. CJC accuracy ±0.3°C / ±0.54°F

#### Transmitter supply

Output voltage	24VDC ±10%
Output current	Maximum 28 mA

#### Transmitter input mA (B model only)

Range	0 to 24 mA
Accuracy (12 months	)±(0.005% Rdg. +0.010% F.S.)

Voltage input VDC (B mo	odel only)
-------------------------	------------

Range:	0 to 12 VDC
Accuracy (12 months)	.±(0.005% Rdg. +0.010% F.S.)

#### Switch input (B model only)

Switch dry contacts	
Test voltage	Maximum 5 VDC
Test current	Maximum 2.5 mA

#### Mains specifications

Voltage115	/ (90-127) / 230V (180-254)
Frequency, non US deliveries	
Frequency, US deliveries	60 Hz ±5
Power consumption (max.)	450 VA

#### **Communication interface**

Serial data interface	USB 2.0 device port
Serial data interface	USB 2.0 host double port*
LAN	Ethernet MAC 10/100 Base-T*
SD	SD slot*
* for future expansion	

#### **Miscellaneous**

Operating temperature	0 to 40°C/32 to 104°F
Storage temperature	20 to 50°C/-4 to 122°F
Humidity	0 to 90% RH
Protection class	IP-10

### **PHYSICAL SPECIFICATIONS**

Weight and	instrument size (L x W x H)
------------	-----------------------------

RTC-159		5 lb
RTC-159	531 x 169 x 432 mm/20.9 x 6.65 x 17.0	) in

#### Shipping (including carrying case)

RTC-159		
	.800 x 500 x 800 mm/31.5 x 19.7 x 31.5 in	

Note: Shipped on 1/2 pallet, binded

# **INSERTS**

#### Insert dimensions

RTC-159 outer diameter	
RTC-159 inner diameter	
RTC-159 length	150 mm/5.91 in

#### Weight of non-drilled insert (approx.)

RTC-159	ΟZ
---------	----

Use of other inserts may reduce the performance of the calibrator. To get the best results, the insert dimensions, tolerance and material is critical. We advise using JOFRA inserts, as they guarantee trouble-free operation.



## **PREDRILLED INSERTS FOR RTC-159**

All predrilled inserts have holes for: 4 mm reference sensor • 1/4" reference sensor • 3 mm hole for DLC sensor All inserts are supplied with an insulation plug drilled with the necessary holes.



Spare part no. for predrilled inserts with reference and DLC holes				
Metric	Instrument			
Sensor diameter	Insert code <sup>1</sup>	RTC-159 A/B/C		
3 mm	003	128477		
4 mm	004	128478		
5 mm	005	128479		
6 mm	006	128480		
7 mm	007	128481		
8 mm	008	128482		
9 mm	009	128483		
10 mm	010	128484		
11 mm	011	128485		
12 mm	012	128486		
13 mm	013	128487		
14 mm	014	128488		
15 mm	015	128489		
16 mm	016	128490		
Package of the above inserts	SMM	128492		

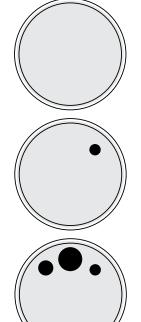
Spare part no. for predrilled inserts with reference and DLC holes				
Imperial	Instrument			
Sensor diameter	Insert code <sup>1</sup>	RTC-159 A/B/C		
1/8 in	125	128468		
3/16 in	187	128469		
1/4 in	250	128470		
5/16 in	312	128471		
3/8 in	375	128472		
7/16 in	437	128473		
1/2 in	500	128474		
9/16 in	562	128475		
5/8 in	625	128476		
Package of the above inserts	SIM	128491		

Note 1: Use the insert code, when ordering a JOFRA standard insert together with the RTC calibrator.

# **UNDRILLED INSERTS FOR RTC SERIES**

Inserts, undrilled incl. insulation plugs				
	Instrument			
Inserts	Insert code <sup>1</sup>	RTC-159 A/B/C		
5-pack, undrilled inserts with no holes	UN1	128453		
5-pack, undrilled inserts with hole for DLC sensor	UN2	128454		
5-pack, undrilled inserts with two holes for STS reference sensors (4mm & $14^{\prime\prime}$ ) and 1 hole for DLC sensor	UN3	128455		
Undrilled insulation plug		126040		

Note 1: Use the insert code, when ordering a JOFRA standard undrilled insert together with the RTC calibrator.

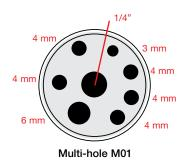




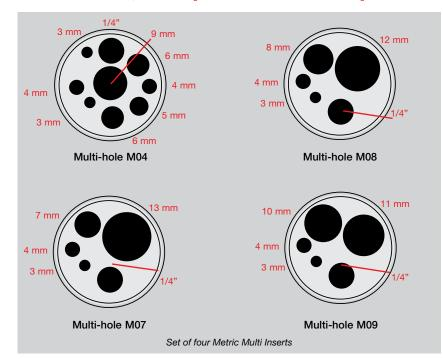
### **MULTI-HOLE INSERTS FOR RTC-159 - METRIC (MM)**

All inserts are supplied with an insulation plug drilled with the necessary holes.

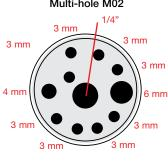
Spare part no. for multi-hole inserts - metric (mm)				
	Ins	Instrument		
Insert type	Insert code <sup>1</sup>	RTC-159 A/B/C		
Multi-hole type 1	M01	128456		
Multi-hole type 2	M02	128457		
Multi-hole type 3	M03	128458		
Multi-hole type 4	M04	128459		
Multi-hole type 7	M07	128462		
Multi-hole type 8	M08	128463		
Multi-hole type 9	M09	128464		
Set of four Metric Multi Inserts, 3mm to 13mm (M04, M07, M08 & M09)	SMX	128466		



Note 1: Use the insert code, when ordering a JOFRA standard multi-hole insert together with the RTC calibrator.







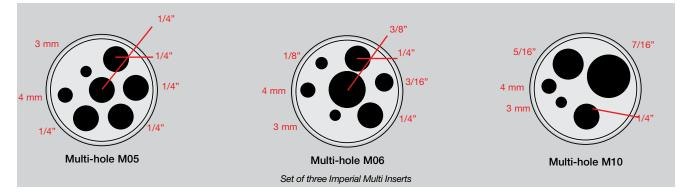
Multi-hole M03

#### **MULTI-HOLE INSERTS FOR RTC-159 - IMPERIAL (INCH)**

All inserts are supplied with an insulation plug drilled with the necessary holes.

Spare part no. for multi-hole inserts - imperial (inch)				
	Instrument			
Insert code	Insert code <sup>1</sup>	RTC-159 A/B/C		
Multi-hole type 5	M05	128460		
Multi-hole type 6	M06	128461		
Multi-hole type 10	M10	128465		
Set of three Imperial Multi Inserts, 1/8 to 7/16" (M05, M06 & M10)	SIX	128467		

Note 1: Use the insert code, when ordering a JOFRA standard multi-hole insert together with the RTC calibrator.







# **FUNCTIONAL COMPARISON**

	Model A	Model B	Model C
Input	None	ref, DLC and SUT	ref and DLC
Dual-zone heating/cooling block	•	•	•
MVI - Mains Variance Immunity (or similar)	•	•	•
Stability indicator	•	•	•
Automatic step function	•	•	•
USB communication	•	•	•
Display resolution 0.001°C/°F/K	•	•	•
Programmable max. temperature	•	•	•
SYNC output (for external recording device)	•	•	•
External precision reference sensor input		•	•
External precision DLC reference sensor input		•	•
"SET" follows "TRUE"		•	•
Load compensation functionality		•	•
Input for RTD, TC, V, mA		•	
4-20 mA transmitter input incl. 24 VDC supply		•	
All inputs scalable to temperature		•	
Automatic switch test (open, close and hysteresis)		•	
Download of calibration work orders from PC		•	
Upload of calibration results (As Found & As Left)		•	

Ref = Reference sensor, STS-200

DLC = Dynamic Load Compensation

SUT = sensor-under-test

# **STANDARD DELIVERY**

	Model A	Model B	Model C
RTC dry-block calibrator (user spcified)	•	•	•
Mains power cable (user specified)	•	•	•
Tool for insertion tubes	•	•	•
JOFRACAL	•	•	•
USB cable	•	•	•
Set of rubber cones for insulation plugs	•	•	•
Carrying case	•	•	•
Manual	•	•	•
Traceable certificate - temperature performance	•	•	•
Traceable certificate - input performance for reference sensor and DLC sensor		•	•
Traceable certificate			
- input performance for sensor-under-test inputs		•	
Test cables (2 x red, 2 x black)		•	



# **ORDERING INFORMATION**

Order number	

	nber								Description
									Base model number
RTC159									RTC-159 series, -100°C to 155°C (-148°F to 311°F)
									Model version
	Α								Basic model, without input
	В								Full model, incl. DLC sensor input, Reference sensor input, Sensor-under-test input
	C								Middle model, incl. DLC sensor input, Reference sensor input,
									Power supply (US deliveries 60 Hz only)
	1	15							115VAC
	2	30							230VAC
									Mains power cable
		А							European, 230V
		В							USA/Canada, 115V
		С							UK, 240V
		D							South Africa, 220V
		E							Italy, 220V
		F							Australia, 240V
		G							Denmark, 230V
		н							Switzerland, 220V
		1							Israel, 230V
_									Insert type and size
			NON						
			UNX						No insert selected (standard)
									1 x Undrilled Insert (Please see Insert selection for code)
		XXX MXX							1 x Single hole insert (Please see Insert selection for code)
									1 x Multi hole insert (Please see Insert selection for code)
		SIX SMX							Set of 3 Imperial multi hole inserts. Covering holes from 1/8" to 7/16"
									Set of 4 Metric multi hole inserts. Covering holes from 3mm to 13mm
			SIM						Set of 9 Imperial inserts. Covering holes from 1/8" to 5/8"
		;	SMM						Set of 14 Metric inserts. Covering holes from 3mm to 16mm
									Dynamic Load Compensation (B & C models only, optional)
_				DLC	;				DLC sensor (DLC159)
									STS Reference sensor (B & C models only, optional)
					R	14			STS-200 Ref. sensor. Dia. 4mm. Length 192mm (STS200A917EH)
					R	15			STS-200 Ref. sensor. Dia. 1/4". Length 192mm (STS200B917EH)
									Calibration Certificate
							F		Traceable Callibration Certificate. (standard)
							н		Accredited Calibration Certificate - IS017025
							EA		Full EURAMET Calibration Certificate - ISO17025
							FS		Traceable System Calibration Certificate (B & C model only)
							HS		Accredited System Calibration Certificate (B & C model only) - ISO17025
							EAS		Full EURAMET System Calibration Certificate (B & C model only) - IS017025
							EASD		Full EURAMET System Calibration Certificate with DLC (B & C model only) - IS017025
									Accessories
								СТ	Solid Protective Carrying case with trolley (Carrying case included in standard delivery)
								TR	Solid Protective Carrying case with trolley & Support rod set
+			1	-					Sample order number
	B 2	30 A	SM	DLC		12	EA	СТ	JOFRA RTC-159 B with 230VAC, EU power cord, set of metric inserts, DLC, STS-200 ref. sensor, full EA temp.

#### ACCESSORIES

125066	Extra fixture for sensor grip
125067	Extra sensor grip
122771	Mini-Jack connector for stable relay output
120516	Thermocouple Male Plug - Type J - Black
120517	Thermocouple Male Plug - Type K - Yellow
120514	Thermocouple Male Plug - Type N - Orange
120515	Thermocouple Male Plug - Type T - Blue
120518	Thermocouple Male Plug - Type R / S - Green
100510	Thermonounle Male Dlug Type Cu Cu Mhite

Thermocouple Male Plug - Type Cu-Cu - White 120519





United Kingdom Tel +44 (0)1243 833 302 jofra@ametek.co.uk

France Tel +33 (0)1 30 68 89 40 general.lloyd-instruments@ametek.fr

Germany Tel +49 (0)2159 9136 510 info.mct-de@ametek.de

Denmark Tel +45 4816 8000 jofra@ametek.com USA Florida Tel +1 (800) 527 9999 cal.info@ametek.com

California Tel +1 (800) 444 1850 sales@crystalengineering.net

India Tel +91 22 2836 4750 iofra@ametek.com



#### **AMETEK Test & Calibration Instruments**

A business unit of AMETEK Measurement & Calibration Technologies Division offering the following industry leading brands for test and calibration instrumentation.

#### **JOFRA Calibration Instruments**

Temperature Calibrators Portable dry-block calibrators, precision thermometers and liquid baths. Temperature sensors for industrial and marine use.

Pressure Calibrators

Convenient electronic systems ranging from -25 mbar to 1000 bar - fully temperature-compensated for problemfree and accurate field use.

Signal Instruments

Process signal measurement and simulation for easy control loop calibration and measurement tasks.

M&G Dead Weight Testers & Pumps Pneumatic floating-ball or hydraulic piston dead weight testers with accuracies to 0.015% of reading. Pressure generators delivering up to 1,000 bar.

#### **Crystal Pressure**

Digital pressure gauges and calibrators that are accurate, easy-to-use and reliable. Designed for use in the harshest environments; most products carry an IS, IP67 and DNV rating.

#### Lloyd Materials Testing

Materials testing machines and software that guarantees expert materials testing solutions. Also covering Texture Analysers to perform rapid, general food testing and detailed texture analysis on a diverse range of foods and cosmetics.

#### **Davenport Polymer Test Equipment**

Allows measurement and characterization of moisturesensitive PET polymers and polymer density.

#### **Chatillon Force Measurement**

The hand held force gauges and motorized testers have earned their reputation for quality, reliability and accuracy and they represent the de facto standard for force measurement.

#### **Newage Hardness Testing**

Hardness testers, durometers, optical systems and software for data acquisition and analysis.

# www.ametekcalibration.com

Singapore Tel +65 6484 2388 jofra@ametek.com

China Shanghai Tel +86 21 5868 5111

Beijing Tel +86 10 8526 2111

Guangzhou Tel +86 20 8363 4768 jofra.sales@ametek.com.cn

Information in this document is subject to change without notice. @2013 by AMETEK, Inc., www.ametek.com. All rights reserved.